

MPA Attribution Tracking Tool (MATT) Training Rev. April 20, 2023



- 1. Welcome and Introductions
- 2. Background
 - 1. MPA Y6 Attribution
 - 2. Purpose of MATT
- 3. MATT Access
- 4. Tutorial of the MATT Tool
- 5. Timeline, Support, & Questions




MPA Attribution Tracking Tool (MATT) Background

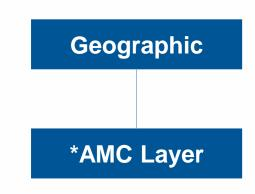


MPA Y6 Attribution Algorithm Change

- MPA attribution shifted from a multi-step hierarchical algorithm to only a geographic attribution with an additional attribution layer for Academic Medical Centers (AMC) for calendar year (CY) 2022
- Under this approach beneficiaries and their costs are assigned to hospitals based on their residency. Zip codes are assigned to hospitals based on hospital primary service areas (PSAs) listed in hospitals' Global Budget Revenue (GBR) agreements.



MPA Y6 Attribution Model



*if Hospital is an Academic Medical Center



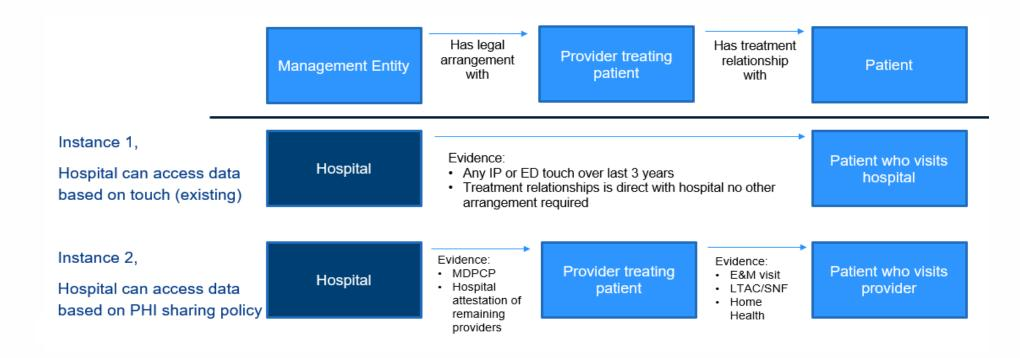
MATT in MPA Y6 Exclusively for PHI Sharing

- MATT is no longer used to collect hospital to physician relationship information for the purposes of running the MPA hierarchical algorithm, but rather allows hospitals to submit provider partners they have a legal relationship with. These relationships allow users to view PHI data in MADE & DEX for beneficiaries who 'touch' these providers.
- Hospitals identify & attest to having a care coordination agreement with:
 - 1. non-hospital physician/non-physician clinicians or
 - 2. facilities such as Long-term Acute Care Hospitals (LTAC), Skilled Nursing Facilities (SNF), Home Health Agencies that have an established treatment relationship with the hospital.
 - Bene 'touch' = Any beneficiaries with a Medicare FFS claim (through the CCLF) for an Evaluation and Management (E&M) visits or an admission to these facility types will be included in this data sharing step.



CCLF Patient-level Protected Health Information (PHI) will be shared with hospitals under two scenarios:

- 1. if a treatment relationship is established with a patient through an inpatient admission or emergency department visit (referred to as a "touch") in the past three years
- 2. or if a PHI data sharing relationship is established (as discussed on the previous slide)

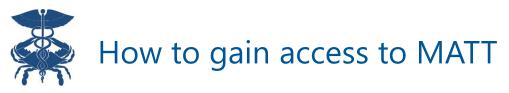




- A care coordination agreement is considered to exist if the Hospital certifies that it has a Business Associate Agreement (BAA), as such term is defined by 45 CFR §164.504, or other such agreement (employment contract, ACO Agreement, etc.) that allows data sharing under HIPAA.
- If a hospital wishes to access CCLF patient-level data in CCLF Medicare Analytics and Data Engine (MADE) or CCLF Data Exporter (DEX) for nonhospital 'touch' beneficiaries of providers they have a PHI data sharing relationship with for the first Y6 data processing cycle, hospitals are required to attest to care coordination agreements with these providers in MATT and submit a signed CFO Certification document to the HSCRC by May 25, 2023.
 - Submissions can occur after this date but will not be included in the initial data processing cycle. A data processing cycle closes on the 25th of each month. Changes made before this date will be reflected in the following month data refresh. Example: all changes submitted on May 25th will be reflected in report data on June 9th



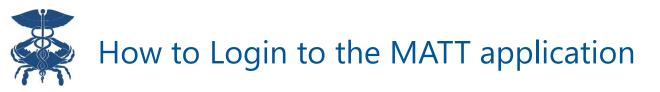
MATT Access



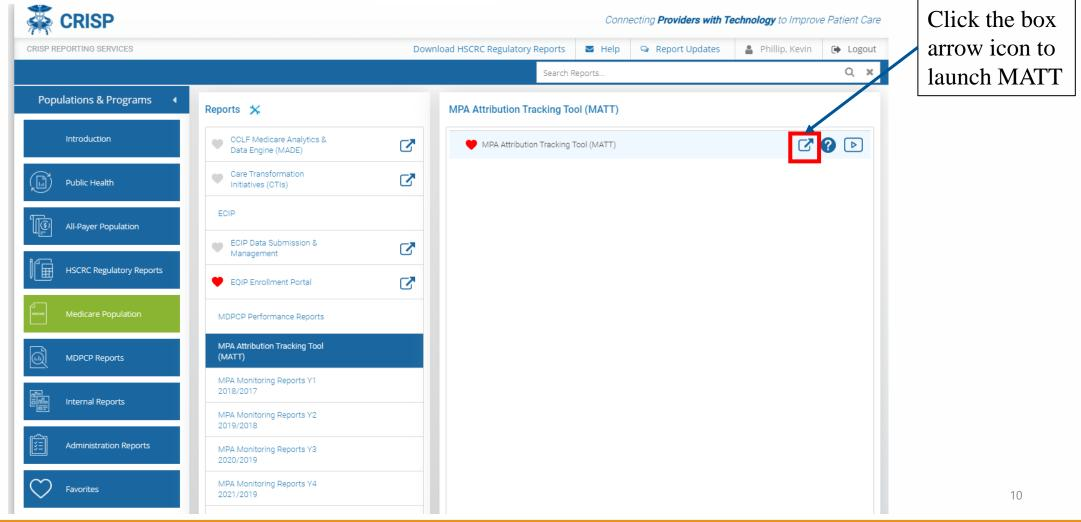
- Each Hospital can assign at least one MATT user, and no more than three MATT users, to view and modify their PHI data sharing provider relationship lists in MATT
 - Hospital systems can have MATT Users that are able to access multiple or all the hospitals in their system
- If you are unsure who your MATT users are, please reach out to

joshua.schenkel@crisphealth.org

• It is important to review and validate this list as your CFO will have to sign off on the MATT users for your hospital upon the first provider list submission (more details on this later in the presentation)



• MATT Users will be able to access the MATT tool via the CRS Portal (reports.crisphealth.org)



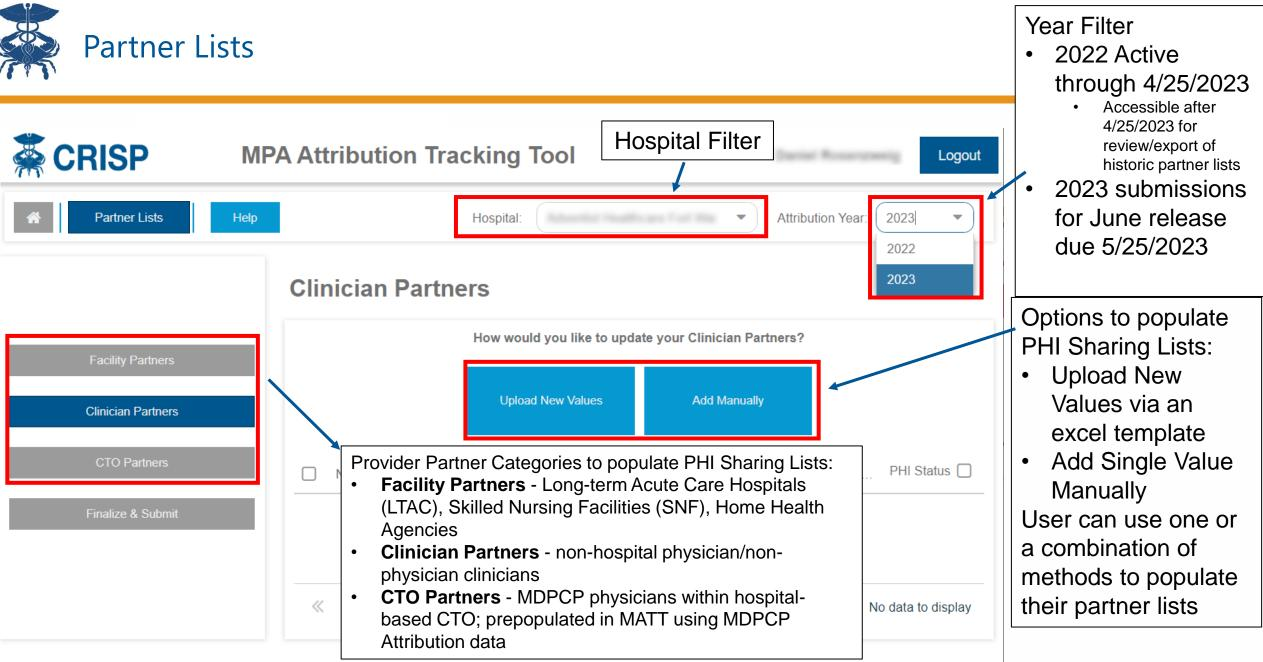


MATT Tutorial



CRISP MF	PA Attribution Trackin	ng Tool Hospital:	Logout	Partner Lists – is where hospital will submit provider partners with whom they have a legal relationship.
Home				
Care Partner List				
Partners	Year	Status		
CTO Partners	2023	In Progress		
Facility Partners	2022	Finalized		
Clinician Partners	2022	In Progress		

© hMetrix



				4	-	
©	n	NЛ	Δ	тr	IY.	
~			0	ч.	1	



Partner Lists					Help	Ho	ospital:		 Attribution Ye 	ar: 2022 🔻	
		Clinician I	Partners						Clin	nician List	
					How would yo	ou like to update yo	ur Clinician Partners	s?			
Facility Partners											With Attribution
Clinician Partners					Upload Nev	w Values	Add Manually				Year 2022
											selected, the
CTO Partners		□ NPI		Name	Ado	dress	City	Zipcode	Primar/Speciality	PHI Status	Clinician List
Finalize & Submit											button downloads
											Dullon downloads
											an aveal lists
											an excel lists
			Static Report of Pote	ential Clinician Partners for							
Clinician NPI	Clinician Full Name	Clinician Specialty	Static Report of Pote	ential Clinician Partners for CTO ID	CTO Name	MD/Non-MD Clinicians	Number of Geographically Attributed Beneficiarise with an E and M BETOS touch	Number of Medicare FFS beneficiaries (Part A and B) with an E and M BETOS touch	Percentage of Geographic attributed beneficiaries		physicians who had a significant
1730110966 Loe	peb,Robert	Ophthalmology	Primary care Other Specialties		CTO Name	MD Provider	Geographically Attributed Beneficiaries with an E and M BETOS touch 1,353	beneficiaries (Part A and B) with an E and M BETOS touch 9,470	Geographic attributed beneficiaries 14.29%		physicians who had a significant
1730110966 Loe 1053367185 Pan	peb,Robert antle,Hardin		Primary care		CTO Name		Geographically Attributed Beneficiaries with an E and M BETOS touch	beneficiaries (Part A and B) with an E and M BETOS touch 9,470 6,207	Geographic attributed beneficiaries		physicians who had a significant number of touches
1730110966 Loe 1053367185 Pan 1033191564 Mcg 1659416576 Len	peb,Robert antle,Hardin Icglaughlin,Victor emkin,Ellen	Ophthalmology Emergency Medicine Family Medicine Emergency Medicine	Primary care Other Specialties Other Specialties Primary Care Other Specialties		CTO Name	MD Provider MD Provider MD Provider MD Provider	Geographically Attributed Beneficiaries with an E and M BETOS touch 1,353 991 814 715	beneficiaries (Part A and B) with an E and M BETOS touch 9,470 6,207 4,633 4,453	Geographic attributed beneficiaries 14.29% 15.97% 17.57% 16.06%		physicians who had a significant number of touches
1730110966 Loe 1063367186 Par 1033191564 Mcc 1659416576 Len 1356617427 Mag	beb,Robert antle,Hardin cglaughlin,Victor emkin,Ellen lagidson,Phillip	Ophthalmology Emergency Medicine Family Medicine Emergency Medicine Geriatric Medicine	Primary care Other Specialties Other Specialties Primary Care Other Specialties Primary Care		CTO Name	MD Provider MD Provider MD Provider MD Provider MD Provider	Geographically Attributed Beneficiaries with an E and M BETOS touch 1,353 991 814 715 712	beneficiaries (Part A and B) with an E and M BETOS touch 6,207 6,207 4,633 4,453 4,655	Geographic attributed beneficiaries 14.29% 15.97% 17.57% 16.06% 15.30%		physicians who had a significant
1730110966 Loe 1053367185 Pan 1033191564 Mcc 1659416576 Len 1356617427 Mat 1407845779 Pou	beb,Robert antle,Hardin Icglaughlin,Victor amkin,Ellen lagidson,Phillip oulton,James	Ophthalmology Emergency Medicine Family Medicine Emergency Medicine Geriatric Medicine Procedural Dermatology	Primary care Other Specialties Primary Care Other Specialties Primary Care Other Specialties Other Specialties		CTO Name	MD Provider MD Provider MD Provider MD Provider	Geographically Attributed Beneficiaries with an E and M BETOS touch 1,353 991 814 715 712 708	beneficiaries (Part A and B) with an E and M BETOS touch 9,470 6,207 4,633 4,463 4,655 7,971	Geographic attributed beneficiaries 14,29% 15,97% 17,57% 16,06% 15,30% 8,88%		physicians who had a significant number of touches with hospitals'
1730110966 Loe 1053367185 Par 1033191564 Mcc 1659416576 Ler 1356617427 Mag 1407845779 Pou 1225046808 Vini 1972550341 Wo	beb, Robert antle, Hardin Icglaughin, Victor mikin, Ellen lagidson, Phillip oulton, James inh, Dominique Oods John	Ophthalmology Emergency Medicine Family Medicine Emergency Medicine Geriatric Medicine Procedural Dermatology Physical Medicine & Physican Assistant	Primary care Other Specialties Other Specialties Primary Care Other Specialties Primary Care Other Specialties Primary Care		CTO Name	MD Provider MD Provider MD Provider MD Provider MD Provider Non-MD Provider MD Provider	Geographically Attributed Beneficiaries with an E and M BETOS touch 1,353 991 814 715 712 708 704 696	beneficiaries (Part A and B) with an E and M BETOS touch 9,470 6,207 4,633 4,453 4,453 7,971 4,418 3,622	Geographic attributed beneficiaries 14.29% 15.97% 17.57% 16.06% 15.30% 8.88% 15.94% 19.21%		physicians who had a significant number of touches with hospitals'
1730110966 Loe 1053367185 Pan 1033191664 Mcg 1659416576 Len 1356617427 Mag 1407845779 Pou 1225046808 Vinil 1972550341 Wo 1801839451 Gai	beb,Robert antle,Hardin (cglaughlin,Victor amkin,Ellen agidson,Phillip outlon,James inh,Dorminique foods,John aletto,Giorgio	Ophthalmology Emergency Medicine Family Medicine Geriatric Medicine Procedural Dermatology Physical Medicine & Physical Medicine & Physical Medicine	Primary care Other Specialties Primary Care Other Specialties Primary Care Other Specialties Other Specialties Primary Care Other Specialties Primary Care Other Specialties		CTO Name	MD Provider MD Provider MD Provider MD Provider MD Provider MD Provider Non-MD Provider MD Provider MD Provider	Geographically Attributed Beneficiaries with an E and M BETOS touch 1,353 991 814 715 712 708 709 704 666 666	beneficiaries (Part A and B) with an E and M BETOS touch 9,470 6,207 4,633 4,463 4,463 4,465 7,977 4,418 3,623 4,095	Geographic attributed beneficiaries 14.29% 15.97% 17.57% 16.06% 15.30% 8.88% 15.94% 19.21% 16.26%		physicians who had a significant number of touches with hospitals' geographically
1730110966 Loe 1053367185 Pan 1033191564 Mcc 1659416576 Len 1356617427 Mag 1407845779 Pou 1922504608 Vini 1972550341 Wo 1801839451 Ggal 1417129461 Dav	beb, Robert antle, Hardin Icglaughin, Victor mikin, Ellen lagidson, Phillip oulton, James Jouta, James Jouta, John aletto, Giorgio uvalsaint, Maxim	Ophthalmology Emergency Medicine Family Medicine Genatric Medicine Procedural Dermatology Physical Medicine & Physician Assistant Emergency Medicine Physician Assistant	Primary care Other Specialties Other Specialties Primary Care Other Specialties Primary Care Other Specialties Primary Care Other Specialties Primary Care		CTO Name	MD Provider MD Provider MD Provider MD Provider MD Provider MD Provider MD Provider MD Provider MD Provider MD Provider	Geographically Attributed Beneficiaries with an E and M BETOS touch 1,353 991 814 715 712 708 704 606 666 666 667	beneficiaries (Part A and B) with an E and M BETOS touch 9,470 6,207 4,633 4,455 4,655 7,971 4,418 3,623 4,096 3,233	Geographic attributed beneficiaries 14,29% 15,97% 17,57% 16,06% 15,30% 8,88% 15,94% 19,21% 16,26% 20,01%		physicians who had a significant number of touches with hospitals' geographically
1730110966 Loe 1053367185 Pan 1033191564 Mcg 1659415676 Len 1356617427 Mag 1407845779 Pou 1225046808 Vini 1972550341 Wo 1801839451 Gal 1417129461 Duw	beb,Robert antle,Hardin (cglaughlin,Victor amkin,Ellen agidson,Phillip outlon,James inh,Dorminique foods,John aletto,Giorgio	Ophthalmology Emergency Medicine Family Medicine Geriatric Medicine Procedural Dermatology Physical Medicine & Physical Medicine & Physical Medicine	Primary care Other Specialties Primary Care Other Specialties Primary Care Other Specialties Other Specialties Primary Care Other Specialties Primary Care Other Specialties		CTO Name	MD Provider MD Provider MD Provider MD Provider MD Provider MD Provider Non-MD Provider MD Provider MD Provider	Geographically Attributed Beneficiaries with an E and M BETOS touch 1,353 991 814 715 712 708 709 704 666 666	beneficiaries (Part A and B) with an E and M BETOS touch 9,470 4,633 4,4635 7,971 4,418 3,622 4,096 3,233 4,096 3,233	Geographic attributed beneficiaries 14.29% 15.97% 17.57% 16.06% 15.30% 8.88% 15.94% 19.21% 16.26%		physicians who had a significant number of touches with hospitals'
1730110966 Loe 1053367185 Pan 1033191564 Mcg 1659416576 Len 1356617427 Mag 1407845779 Pou 1922504808 Vini 1972550341 Wo 1801839451 Gai 1417129461 Duv 1589939342 Gur 1649443466 Hev	beb, Robert antle, Hardin Icglaughin, Victor mikin, Ellen lagidson, Phillip oulton, James Jouds, John aletto, Giorgio uvuslasint, Maxim urman, Felix ham, Kiemanh everling, Harry	Ophthalmology Emergency Medicine Family Medicine Genatric Medicine Procedural Dermatology Physical Medicine & Physician Assistant Emergency Medicine Emergency Medicine Emergency Medicine	Primary care Other Specialties Other Specialties Primary Care Other Specialties Primary Care Other Specialties Primary Care Other Specialties Other Specialt		CTO Name	MD Provider MD Provider	Geographically Attributed Beneficiaries with an E and M BETOS touch 1,353 991 814 715 712 712 708 606 666 666 666 666 666 666 666 667 647 64	beneficiaries (Part A and B) with an E and M BETOS touch 9,470 6,207 4,633 4,4635 4,655 7,971 4,418 3,623 4,096 3,233 5,877 3,979 3,909	Geographic attributed beneficiaries 14.29% 15.97% 17.57% 16.06% 15.30% 8.88% 15.94% 19.21% 16.26% 20.01% 10.92% 16.03%		physicians who had a significant number of touches with hospitals' geographically attributed
1730110966 Loe 1053367185 Par 1033191564 Mcg 1659416576 Len 1356617427 Mag 1407845779 Pou 1225046808 Vini 1972550341 Wo 1801839451 Gal 1417122461 Duv 1589393932 Gur 1194971374 Pha 1649443466 Hev 1629034590 Bes	beb, Robert antle, Hardin (icglaughlin, Victor amkin, Ellen agidson, Phillip outlon, James inh, Dominique Joods, John aletto, Giorgio uvalsaint, Maxim urman, Felix ham, Kiemanh everling, Harry essman, Edward	Ophthalmology Emergency Medicine Emergency Medicine Genatric Medicine Phrocedural Dermatology Physical Medicine & Physician Assistant Emergency Medicine Pain Medicine Emergency Medicine	Primary care Other Specialties Other Specialties Primary Care Other Specialties Other Specialties Other Specialties Primary Care Other Specialties Primary Care Other Specialties Other Specialties Other Specialties		CTO Name	MD Provider MD Provider MD Provider MD Provider MD Provider Non-MD Provider MD Provider MD Provider MD Provider MD Provider MD Provider MD Provider	Geographically Attributed Beneficiaries with an E and M BETOS touch 1,353 991 814 715 712 708 708 666 666 666 666 666 667 647 642 640	beneficiaries (Part A and B) with an E and M BETOS touch 9,470 4,633 4,453 4,453 4,453 4,453 7,977 4,418 3,622 3,623 3,233 5,877 3,979 3,903 3,776	Geographic attributed beneficiaries 14, 29% 15, 97% 17, 57% 16, 06% 15, 30% 8, 88% 15, 94% 16, 26% 20, 01% 16, 26% 10, 92% 16, 08% 15, 63%		physicians who had a significant number of touches with hospitals' geographically



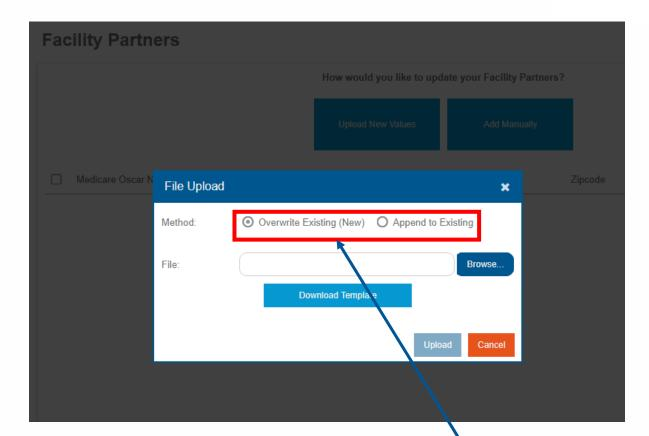
Facility Partners:

Faci	lity Partners					Clin	ician Part	ners					
		How would you lik	ke to update	your Facility Pa	rtners?				Hov	w would you	like to update	your Clinician Partners	;?
							Add Attributi	on			_		×
	Add Attribution				×		Name/NPI:	search					
	Name/CCN: search				ie		NPI	Name	Address	City	Zipcode	Primary Speciality	je
	Medicare Oscar Name Addres	ss City	Zipcode	Facility Type									
												Save Canc	el
				Save	Cancel								

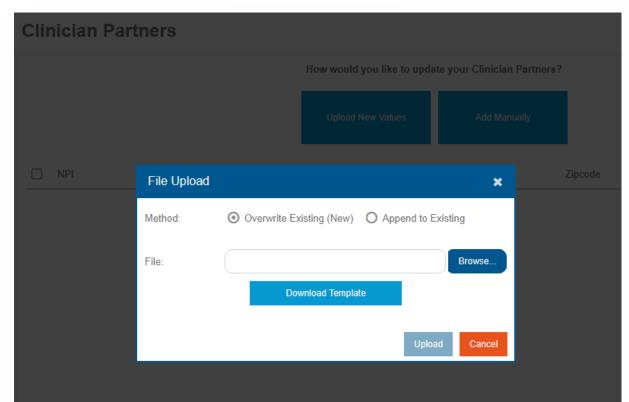
Clinician Partners:



Facility Partners:



Clinician Partners:



Both categories have an overwrite and append function



	MDA Attrib	ution Tracking Tool		Logout		lists from 2022 and upload those with whom
Partner Lists			łospital:	Attribution Year: 2023		legal arrangements exist for 2023
	Finalize & Submit			CFO Certification	L	
Facility Partners	Provider Partners <u>Facility Partners</u>	Status		Provider Count		Once providers are
Clinician Partners	<u>Clinician Partners</u>			0		identified, added,
CTO Partners	CTO Partners			0		submitted in MATT,
Finalize & Submit						MATT generates a CFO
	-					Certification document
						for hospitals to sign
						attesting to the
						presence of these
						agreements. After a
						user clicks 'Finalize',
						they will be able to
						generate the CFO
						certification.
		Finalize	9			17

Users may export partner



Calendar Year 2022 Total Cost of Care Model PHI Sharing Hospital Attestation

This attestation accompanies the update provided in the MPA Attribution Tracking Tool (MATT) on 03/03/2022 for Calendar Year 2022. With these changes in the 2022 Provider List, the following Care Coordination Relationship Attestation is agreed:

"The Hospital certifies that it has a Business Associate Agreement (BAA), as such term is defined by 45 CFR §164.504, or other such agreement (employment contract, ACO Agreement, etc.) that allows data sharing under HIPPA, with each Medicare-enrolled practitioner on the attached list to receive Protected Health Information (PHI) for healthcare operations and for voluntarily coordinating or managing health care and related services in a manner allowable under 45 CFR §\$164.501, 164.502, and 164.504. The Hospital agrees to hold harmless the State, the HSCRC, and CRISP and to defend and indemnify these parties, individually or collectively, from any actions arising from a false certification made herein."

In addition, the following individuals are duly authorized representatives and may attest to additions to this list related to Calendar Year 2022, going forward.



□ I hereby certify that I have reviewed this list of providers, its accuracy, and am submitting all information applicable for

Signature	

Print Name

Title

03/03/2022

Date

Facility Partners

Medicare Oscar Number(CCN)	Provider Name	PHI Status

Within the CFO certification submission, the CFOs will designate MATT users as duly authorized representatives who will attest to additions to provider lists throughout Calendar Year 2023, removing the need for a new CFO signature every time a new agreement is added. CFO certification will only be required upon the first submission, unless the designated MATT users change during the calendar year. A new signed CFO Certification is required for new or changing MATT users. Hospitals are required to submit the signed CFO Certification Document to hscrc.tcoc@maryland.gov.



MATT User Submission Attestation

Info

A

I hereby confirm that I am duly authorized by [Hospital Name and CCN] to attest to changes in the 2023 PHI data sharing Provider List. I hereby affirm that I have reviewed the submitted list of providers and all are in accordance with the PHI Sharing Hospital Attestation, previously signed by the hospital, which states:

"The Hospital certifies that it has a Business Associate Agreement (BAA), as such term is defined by 45 CFR §164.504, or other such agreement (employment contract, ACO Agreement, etc.) that allows data sharing under HIPPA, with each Medicare-enrolled practitioner on the attached list to receive Protected Health Information (PHI) for healthcare operations and for voluntarily coordinating or managing health care and related services in a manner allowable under 45 CFR §§164.501, 164.502, and 164.504. The Hospital agrees to hold harmless the State, the HSCRC, and CRISP and to defend and indemnify these parties, individually or collectively, from any actions arising from a false certification made herein."

ОК

After the first submission of providers and CFO certification, all future changes will result in the MATT user confirming the follow statement before finalizing.



CRISP		MPA Attribution	Tracking Tool				Log
Partner Lists			Help	Hospital:		 Attribution Y 	ear: 2023 🔻
	CTO Partn	Progress In Progress					X
Facility Partners	NPI	Name	Address	City	Zipcode	Primary Speciality	PHI Status 🗹
						Family	V
Clinician Partners						Internal Medicine	V
CTO Partners						Medical	V
						Pediatrics	
Finalize & Submit						Family	V
						Medical	V
						Medical	V
						Family Medicine	V
						Family Medicine	V
						Physician Assistant	
						Family Medicine	V
						Family Medicine	

After a hospital's initial submission of provider partners with care coordination agreements, hospitals are required to update their provider lists in MATT for events that impact PHI sharing. Additionally, hospitals can continue to add new care coordination agreements in MATT throughout the year. Hospitals are only required to attest to their provider partner relationships when a relationship status changes, not on a monthly basis as required in CY 2021/MPA Y4.



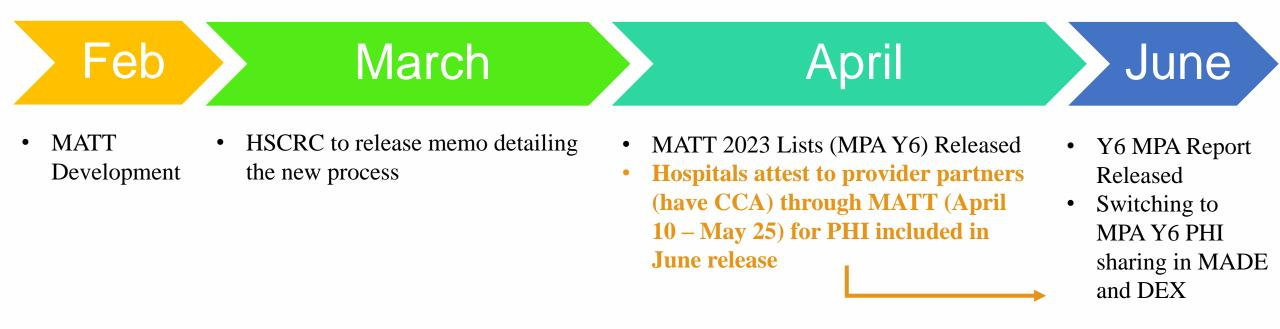
Event Type	Data Sharing Tier	Event	Notification Requirement
Termination	CTO Partners	Termination of a group's participation in MDPCP where the group is associated with a hospital's CTO.	Update MATT with the hospital(s) associated with the termination.
Termination	All Other	Termination of a previously signed care coordination agreement between a hospital and an individual clinician or facility partner.	Update MATT with the NPIs of any terminated provider relationships. Updating data sharing for a specific terminated clinician within a provider group is not necessary if an agreement remains in place with their provider group.
Addition	All Other	Signing of a HIPAA-compliant care coordination agreement between a hospital and an individual provider or provider group.	Update MATT with the NPIs of any added providers.



MATT Timeline, Support, & Questions



Timeline of Events for MPA/MATT Y6





Timeline of Events for MPA/MATT Y6

- Questions related to the MPA Policy, or Attribution Methodologies can be directed to the hscrc.tcoc@maryland.gov
- Questions about the MATT tool or to change designed MATT Users can be directed to crs-team@crisphealth.org